

# Model 975XL2U

# Reduced Pressure Principle Assembly with Union Ball Valves

#### **Application**

Ideal for use where Lead-Free\* valves are required. Designed for installation on potable water lines to protect against both backsiphonage and backpressure of contaminated water into the potable water supply. The Model 975XL2U provides protection where a potential health hazard exists.

### **Standards Compliance**

(Includes sizes 3/4", 1", 1-1/2", 2")

- · ASSE® Listed 1013
- IAPMO® Listed
- CSA® Certified
- · AWWA compliant C511
- Approved by the Foundation for Cross Connection Control and Hydraulic Research at the University of Southern California
- Meets the requirements of NSF/ANSI 61\*
  \*(0.25% MAX. WEIGHTED AVERAGE LEAD CONTENT)

#### **Materials**

Main valve body
Access covers
Low Lead Cast Bronze ASTM B 584
Low Lead Cast Bronze ASTM B 584
Fasteners
Stainless Steel, 300 Series

Elastomers Silicone (FDA Approved)
Buna Nitrile (FDA Approved)

Polymers NoryI™

Springs Stainless Steel, 300 series

Ball valve handles Stainless Steel

#### **Features**


Sizes: 3/4", 1", 1-1/4", 1-1/2", 2"

Maximum working water pressure

Maximum working water temperature

Threaded connections (FNPT)

ANSI B1.20.1



#### **Options**

(Suffixes can be combined)

with full port QT ball valves (standard)
 MS - with integral relief valve monitor switch
 S - with lead free bronze "Y" type strainer

#### **Accessories**

Air gap (Model AG)

Repair kits (rubber only)

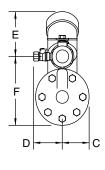
☐ Thermal expansion tank (Mdl. XT) ☐ Soft seated check valve (Model 40XL2)

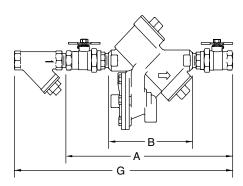
Shock arrester (Model 1260XL)

☐ QT-SET Quick Test Fitting Set

# Relief Valve discharge port:

3/4" - 1" - 0.63 sq. in. 1 1/4" - 2" - 1.19 sq. in.





	DIMENSIONS (approximate)									WEIGHT									
MODEL				В												LESS		WITH	
SIZE		A		LESS BALL		С		D		E		F		G		BALL		BALL	
				VALVE	S											VALVES		VALVES	
in.	mm	in.	mm	in.	mm	in.	mm	in.	mm	in.	mm	in.	mm	in.	mm	lbs	kg	lbs.	kg
3/4	20	14	356	7 3/4	197	2 1/8	54	3	76	3 1/2	89	5	127	18 1/8	460	10	4.5	12	5.5
1	25	14 1/4	362	7 3/4	197	2 1/8	54	3	76	3 1/2	89	5	127	19	483	10	4.5	14	6.4
1 1/4	32	19	483	10 15/16	278	2 3/4	70	3 1/2	89	5	127	6 3/4	171	24 9/16	624	22	10	28	12.7
1 1/2	40	20	508	10 15/16	278	2 3/4	70	3 1/2	89	5	127	6 3/4	171	26 11/16	678	22	10	28	12.7
2	50	21 1/4	540	10 15/16	278	2 3/4	70	3 1/2	89	5	127	6 3/4	171	29 1/4	743	22	10	34	15.4

Zurn Industries, LLC | Wilkins

1747 Commerce Way, Paso Robles, CA U.S.A. 93446 Ph. 855-663-9876, Fax 805-238-5766

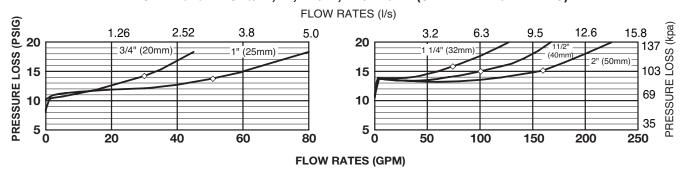
In Canada | Zurn Industries Limited

7900 Goreway Drive, Unit 10, Brampton, Ontario L6T 5W6, 877-892-5216

www.zurn.com

Rev. E Date: 12/19 Document No. BF-975XL2U Product No. Model 975XL2U

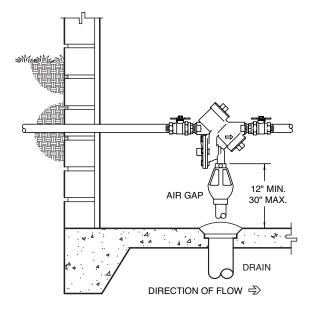
# MODEL 975XL2U 3/4", 1", 1 1/4", 1 1/2" & 2" (STANDARD & METRIC)

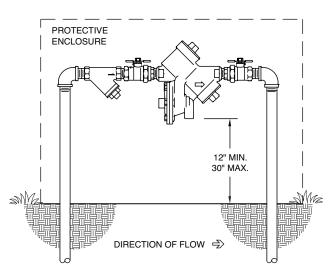


# **Typical Installation**

Local codes shall govern installation requirements. To be installed in accordance with the manufacturers' instructions and the latest edition of the Uniform Plumbing Code. Unless otherwise specified, the assembly shall be mounted at a minimum of 12" (305mm) and a maximum of 30" (762mm) above adequate drains with sufficient side clearance for testing and maintenance. The installation shall be made so that no part of the unit can be submerged or where relief valve discharge could cause damage.

Capacity thru Schedule 40 Pipe									
Pipe size	5 ft/sec	7.5 ft/sec	10 ft/sec	15 ft/sec					
1/8"	1	1	2	3					
1/4"	2	2	3	5					
3/8"	3	4	6	9					
1/2	5	7	9	14					
3/4"	8	12	17	25					
1"	13	20	27	40					
1 1/4"	23	35	47	70					
1 1/2"	32	48	63	95					
2"	52	78	105	167					





**INDOOR INSTALLATION** 

**OUTDOOR INSTALLATION** 

#### **Specifications**

The Reduced Pressure Principle Backflow Preventer shall be certified to NSF/ANSI 61 shall be ASSE® 1013 Listed, rated to 180° F and supplied with full port union ball valves. The main body and access covers shall be low lead bronze (ASTM B 584), the seat ring and all internal polymers shall be Noryl™ and the seat disc elastomers shall be silicone. The first check shall be accessible for maintenance without removing the relief valve. If installed indoors, the installation shall be supplied with integral monitor switch and air gap piped to a properly sized drain. The Reduced Pressure Principle Backflow Preventer shall be a ZURN WILKINS Model 975XL2U.