

CODE NUMBER

3365659BT

DESCRIPTION

Plug Adapter Power Supply, Back-Check Tee, Graphite Finish, 0.5 gpm, Multi-Laminar Spray, Infrared Sensor, Optima® Hardwired-Powered Deck-Mounted Low Integrated Base Body Faucet.

DETAILS

Flow Rate: 0.5 gpm (2 Lpm) (0.5GPM)
Spray Type: Multi-Laminar (MLM)

Sensor Type: Infrared (IR)
Mounting Type: 4" Centerset
Power Supply: Plug Adapter (PLG)

• Temperature Mixer: Back-Check Tee (TEE)

Finish: Graphite (GR)
Factory Default Timeout: 30s
Factory Default GPC: 0.25

FEATURES

Commercial Grade, ADA Compliant, Electronic, Sensor-Activated, Cast Brass 4 Centerset Hand Washing Faucet with the following features:

1. Splash-proof Circuit Control Module

2. Sensor Range Adjustment Screw

3. Troubleshooting LED Indicator Lights

4. User Friendly Variable Time Out Settings

5. Filtered Solenoid Valve with serviceable Strainer Filter

Vandal Resistant Spray Head with Pressure Compensating Flow Control

7. Metal Jacketed Wire Protection for Sensor and Solenoid Leads

8. Modular Quick-Release Sensor and Solenoid Connections

POWER SUPPLY OPTIONS

• 6VDC Plug Adapter (included with PLG models)

• 6VDC Ganged Adapter Kit (up to 6 units)(sold separately)*

• 24VAC Box Transformer (included with BOX models)

* when converting units to hardwired with battery back-up

VIDEOS

Sloan Connect App®

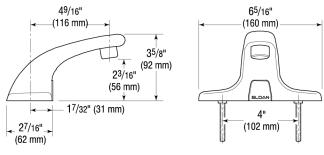
Sloan Optima Below Deck Faucet

PVD Special Finishes

DOWNLOADS

• Optima Smart Faucet Below Deck Installation Instructions





COMPLIANCES & CERTIFICATIONS









04.4



(ADA Compliant, CEC Compliant, cUPC Low Lead Compliant, GPC 0.25 or less, NYC604.4, UL Certified, UPC Low Lead Compliant)

RECOMMENDED SPECIFICATION

Faucet shall include cast brass body, quick-connect fittings, twist-off/shut-off solenoid assembly, removable battery cartridge, flexible power supply and allow adjustment of settings wirelessly via Apple or Android smartphones. PVD Graphite Finish

NOTES

All information contained within this document subject to change without notice.

Looking for other variations of the ETF-600 product? View the general spec sheet with all options.

Find a matching soap dispenser for this faucet. Find a compatible sink for this faucet.

WARRANTY

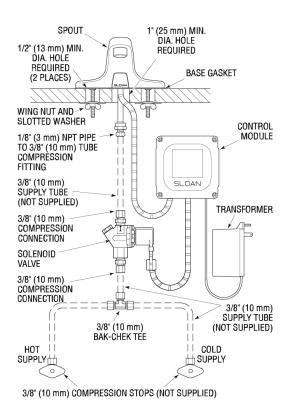
3 Year



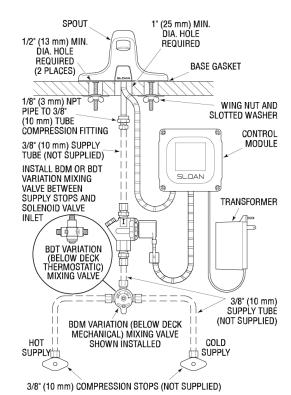
- Trim Plate Guide
- Faucet Spray Heads Repair and Maintenance Guide
- ETF-600/EBF-650 Below Deck Repair and Maintenance Guide
- Additional Downloads

ROUGH-IN

ETF-600 Faucet with Bak-Chek® Tee for Hot and Cold Water Supply



ETF-600 Faucet with BDM and BDT Variation Mixing Valves for Hot and Cold Water Supply



Phone: 800.982.5839 • Fax: 800.447.8329 • sloan.com