

BASYS® SENSOR FAUCET EFX-280-TUR-CP-1.5GPM-MLM-IR-FCT

(General Model Name: EFX280.003.0000 Turbine)

CODE NUMBER

3324367

DESCRIPTION

Turbine Power Supply, Mixer Not Included, Polished Chrome Finish, 1.5 gpm, Multi-Laminar Spray, Infrared Sensor, BASYS® Turbine-Powered Deck-Mounted Mid Body Faucet.

DETAILS

Flow Rate: 1.5 gpm (6 Lpm) (1.5GPM)Spray Type: Multi-Laminar (MLM)

Sensor Type: Infrared (IR)
Mounting Type: Single Hole
Power Supply: Turbine (TUR)

• Temperature Mixer: Mixer Not Included

Finish: Polished Chrome (CP)
Factory Default Timeout: 10s
Factory Default GPC: 0.75

FEATURES

Commercial Grade, ADA Compliant, Electronic, Sensor-Activated, Die-CastMetal Hand Washing Faucet with the following features:

- · One tool service
- All wetted components to be stainless steel, engineered thermoplastic, EPDM, and copper or copper alloy
- Solenoid housed in removable carrier that includes supply strainer
- Integral water supply shut off
- Supply strainer serviceable from above deck
- Vandal resistant spray insert, key housed inside faucet body
- All electronics sealed to IP-236
- Gold plated electrical contacts
- Above deck individual diagnostic indicators for battery life, solenoid condition, and power up mode
- Flexible, high pressure supply hoses, 3/8" compression connections
- Bi-stable magnetic solenoid
- Four (4) "AA" alkaline batteries
- Double infrared sensors with automatic setting feature Includes all mounting hardware
- Line purge mode, eliminates stagnant water
- · Adjustable time-outs
- Standard Bowed Crown

ELECTRICAL SPECIFICATIONS

• Self-Adjustment Range: 1"-6" (25-152mm)

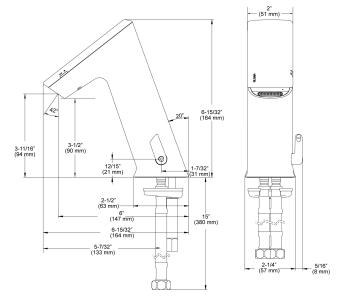
• Sensor Range: 4"-5" (102-127mm)

VIDEOS

BASYS® Faucet Installation and Features

BASYS® Faucet Installation Mid Height Model





COMPLIANCES & CERTIFICATIONS









(ADA Compliant, UL Certified, CEC Compliant, cUPC Low Lead Compliant)

RECOMMENDED SPECIFICATION

Sloan BASYS model no. EFX-200. ____. ___ double infrared sensor- activated electronic handwashing faucet with battery backup and line purge mode for pre-tempered or hot/cold water supplies. Product to have double infrared sensors with automatic setting feature. Solenoid valve housed in removable carrier that closes water supply upon removal eliminating need to access control stops. Solenoid carrier includes strainer for easy above-deck service. Optional thermostatic mixer complies with ASSE 1070 requirements.

NOTES

All information contained within this document subject to



BASYS® SENSOR FAUCET EFX-280-TUR-CP-1.5GPM-MLM-IR-FCT

(General Model Name: EFX280.003.0000 Turbine)

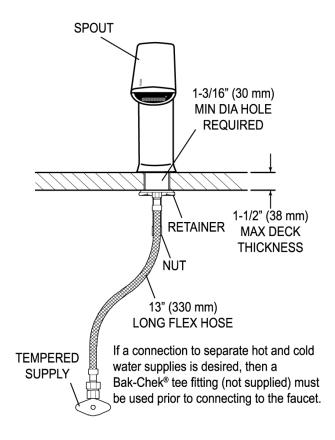
DOWNLOADS

- EFX 1Xx/2Xx (SP) Installation Instructions
- EFX 1Xx/2Xx Installation Instructions
- EFX 1Xx/2Xx Caddy Replacement Installation Instructions
- EFX-2XX Repair and Maintenance Guide
- Trim Plates Repair and Maintenance Guide
- Additional Downloads

ROUGH-IN

EFX-280.00X.0X0X Faucet

with Single Line Water Supply



change without notice.

Looking for other variations of the EFX-280 product? View the general spec sheet with all options.

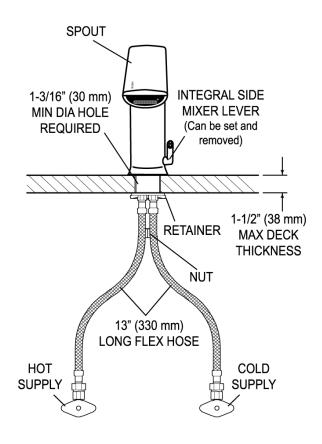
Find a matching soap dispenser for this faucet. Find a compatible sink for this faucet.

WARRANTY

3 Year

EFX-280.50X.0X0X Faucet

with Hot & Cold Water Supply



Phone: 800.982.5839 • Fax: 800.447.8329 • sloan.com