

Freestanding Drench Shower



- Exceeds American National Standard Z358.1 Specifications
- Exceeds European EN 15154-1
- Galvanized Steel Protected with BradTect® Safety Yellow Coating or All Stainless Steel (S19-110SS)
- · Universal Identification Sign and Inspection Tag Included
- · Full, One-Year Warranty
- SpinTec[™] showerheads are covered by one or more of the following patents: 8113446; D594,089; D669,555; Reg. Comm. Des. D001079560-0001. Other patents pending.
- Classified by Underwriters Laboratory Inc. to ANSI Z358.1
- Listed by Intertek to EN 15154-1

Specifications

Designed for locations where wall-mounted showers are impractical. These units provide a deluge of water when the operating handle is pulled. Shower provides a superior washdown with a more even spray pattern.

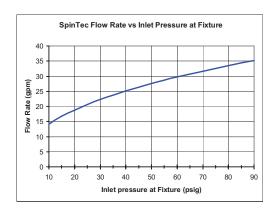


This plumbing fixture is not intended to dispense water for human consumption through drinking or for preparation of food or beverages.

Standard Equipment

SpinTec™ Showerhead

Standard showerhead is 3.1" (78.7mm) diameter highly visible yellow impact-resistant plastic (Model S19-110). High performance corrosion-resistant stainless steel showerhead measures 1½" (38mm) in diameter (Model S19-110SS). SpinTec drench showerhead features integral 22 GPM (83.3 L) flow control, conserving water and helping to accurately size your tepid water system.



Valve

Chrome-plated brass 1" NPT stay-open ball valve, operated by stainless steel pull rod with triangular handle. Model S19-110SS is all stainless steel.

Pine and Fittings

11/4" galvanized steel with BradTect® safety yellow coating. S19-110SS is all stainless steel.

Water Supply

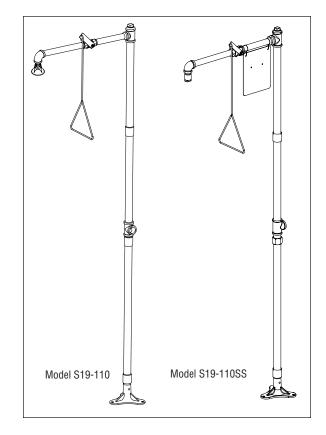
11/4" NPT.

Model	Description
□ \$19-110	Freestanding Drench Shower
□ \$19-110\$\$	Freestanding Drench Shower - All Stainless Steel
□ S19-2100	Navigator EFX25 - Emergency Thermostatic Mixing Valve

Page 1 of 2 This information is subject to change without notice. 6/3/2013



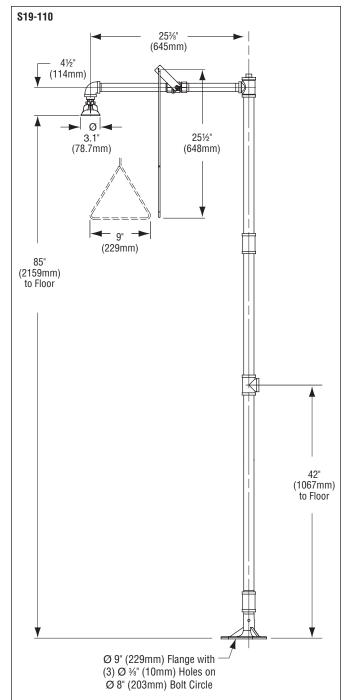


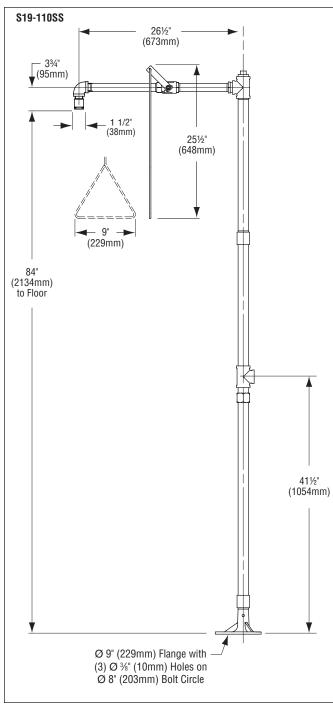




© 2013 Bradley
P.O. Box 309, Menomonee Falls, WI 53052-0309
Phone: 800.BRADLEY (800.272.3539) Fax: 262.251.5817
bradleycorp.com









All dimensions assume standard thread engagement. Variations in manufacturing allow for +/- 1/2" (3mm) per threaded joint. To find the tolerance of a dimension, add the number of thread joints in between a dimension and multiply it by 1/2" (3mm).

Emergency Fixtures Document No. 4005 Page 2 of 2
This information is subject to change without notice.
6/3/2013