

Chrome-Plated

Surface-Mounted

Product Materials

UNITS: forged or cast brass, nickel-plated with highly polished chrome

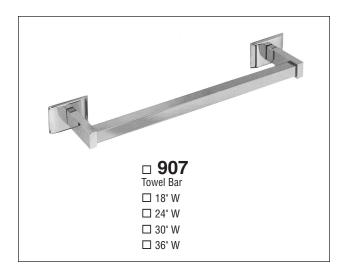
ESCUTCHEONS: 25/8"W x 13/4"H, where applicable, unless otherwise

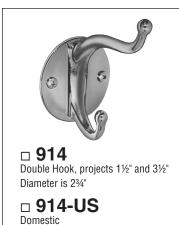
Installation


Verify all rough-in dimensions prior to installation. Secure tenon plate to wall with mounting screws (included) at holes provided. Snap escutcheon over tenon plate.

Guide Specification

Surface-mounted accessory shall be fabricated of chrome-plated brass.













□ 901 Soap Dish (shown)

901-60 Soap Dish with Drain Holes

Washroom Accessories Document No. 8895

Orders composed of products indicated as **Bradex**® will be available to ship in three days after receipt of order at the factory. There is no pricing penalty for this service from Bradley. This information is subject to change without notice.

Always consult local and national codes for proper installation guidelines. Conformity and compliance to local and national codes is the responsibility of the installer.