

Service Sink / Mop Sink Faucets

Service Sink Faucet

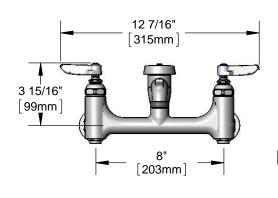
TAG:

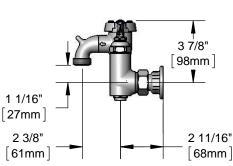
B-0674-BSTP

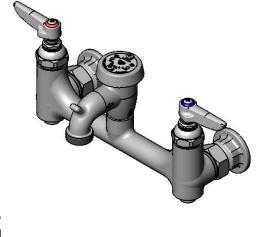
Architect/Engineering Specifications:

8" wall mount mixing faucet with polished chrome plated brass body, polished chrome plated brass spout with vacuum breaker, pail hook and garden hose male outlet, compression cartridges with spring checks, lever handles, 1/2" NPT female inlets and built-in service stops in body. Certified to ASME A112.18.1/CSA B125.1 and ASSE 1001. Meets ADA ANSI/ICC A117.1 requirements.

Job Name	
Model Specified	Quantity
Variations Specified	
Date	







Features & Benefits:

- 8" wall mount mixing faucet with polished chrome plated brass body
- Vacuum breaker spout with pail hook & 3/4" garden hose outlet
- · Lever handles with color coded indexes
- Eterna cartridges with spring checks to prevent cross flow of water
- 1/2" NPT female eccentric inlets with Ø2" flanges
- Adjustable centers from 7 3/4" to 8 1/4"
- · Built-in service stops in body
- Material: Polished chrome plated brass body, spout & inlets and chrome plated metal handles

Product Compliance:

- ASME A112.18.1 / CSA B125.1
- NSF 61 Exempt (Non-Potable)
- ANSI A117.1 (ADA)
- ASSE 1001 (VB)

Warranty: One Year (Limited)



Performance Data:

Pressure: 20 - 125 psiTemperature: 40°F - 140°F

• Flow Rate: 13.13 GPM @ 60 psi



Optional Handles

- □ 4" Wrist Action
- □ Lever (Standard)
- □ 4-Arm

Optional Cartridges With Checks

- □ Quarter Turn Cerama w/ Check Valve
- □ Quarter Turn Eterna w/ Spring Check (Standard)







T&S BRASS AND BRONZE WORKS, INC.





Service Sink / Mop Sink Faucets

TAG:	
------	--

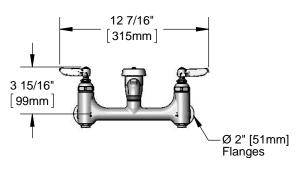
B-0674-BSTR

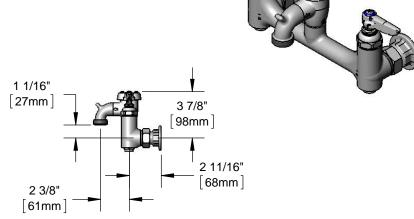
Service Sink Faucet

Architect/Engineering Specifications:

8" wall mount mixing faucet with rough chrome plated brass body, rough chrome plated brass spout with vacuum breaker, pail hook and garden hose male outlet, compression cartridges with spring checks, lever handles, ½" NPT female inlets and built-in service stops in body. Certified to ASME A112.18.1/CSA B125.1 and ASSE 1001. Meets ADA ANSI/ICC A117.1 requirements.

Job Name	
Model Specified	Quantity
Variations Specified_	
Date	





Features & Benefits:

- 8" wall mount mixing faucet with rough chrome plated brass body
- Vacuum breaker spout with pail hook & 3/4" garden hose male outlet
- Lever handles with color coded indexes
- Eterna cartridges with spring checks to prevent cross flow of water
- 1/2" NPT female eccentric inlets with Ø2" flanges
- Adjustable centers from 7 3/4" to 8 1/4"
- Built-in service stops in body
- Material: Rough chrome plated brass body, spout & inlets and chrome plated metal handles

Product Compliance:

- ASME A112.18.1 / CSA B125.1
- NSF 61 Exempt (Non-Potable)
- ANSI A117.1 (ADA)
- ASSE 1001 (VB)

Warranty: One Year (Limited)

ADA Compliant

Performance Data:

Pressure: 20 - 125 psiTemperature: 40°F - 140°F

• Flow Rate: 13.13 GPM @ 60 psi



Optional Handles Option

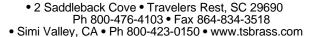
- ☐ 4" Wrist Action
- □ Lever (Standard)
- □ 4-Arm
- **Optional Cartridges With Checks**
- □ Quarter Turn Cerama w/ Check Valve□ Quarter Turn Eterna w/ Spring Check (Standard)
- Lever (Standard) Quarter rum Etema w/ Spring Check (













Service Sink / Mop Sink Faucets

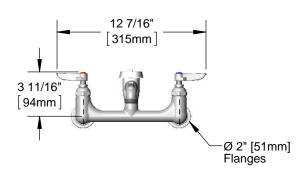
TAG:

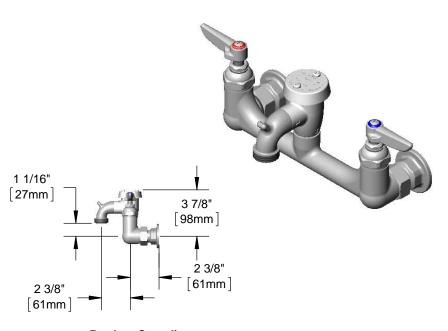
Service Sink Faucet

B-0674-RGH

Architect/Engineering Specifications:

8" wall mount mixing faucet with rough chrome plated brass body, rough chrome plated brass spout with vacuum breaker, pail hook and garden hose male outlet, compression cartridges with spring checks, lever handles and 1/2" NPT female inlets. Certified to ASME A112.18.1/CSA B125.1 and ASSE 1001. Meets ADA ANSI/ICC A117.1 requirements.





Features & Benefits:

- 8" wall mount mixing faucet with rough chrome plated brass body
- Vacuum breaker spout with pail hook & 3/4" garden hose male outlet
- Lever handles with color coded indexes
- Eterna cartridges with spring checks to prevent cross flow of water
- 1/2" NPT female eccentric inlets with Ø2" flanges
- Adjustable centers from 7 3/4" to 8 1/4"
- Material: Rough chrome plated brass body, spout & inlets and chrome plated metal handles

Product Compliance:

- ASME A112.18.1 / CSA B125.1
- NSF 61 Exempt (Non-Potable)
- ANSI A117.1 (ADA)
- ASSE 1001 (VB)

Warranty: One Year (Limited)



Performance Data:

Pressure: 20 - 125 psiTemperature: 40°F - 140°F

remperature. 40 F - 140 F

Flow Rate: 14.98 GPM @ 60 psi



Optional Handles

Optional Cartridges With Checks

- □ 4" Wrist Action□ Lever (Standard)
- □ Quarter Turn Cerama w/ Check Valve
- □ 4-Arm
- □ Quarter Turn Eterna w/ Spring Check (Standard)







T&S BRASS AND BRONZE WORKS, INC.

