

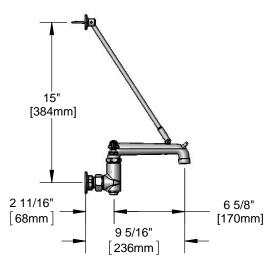
Service Sink / Mop Sink Faucets B-0660-BSTP

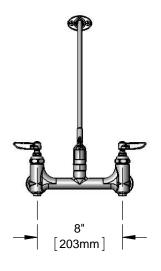
TAG:	

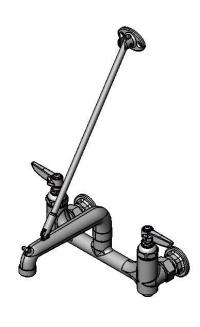
Service Sink Faucet

Architect/Engineering Specifications:

8" wall mount mixing faucet with polished chrome plated brass body, polished chrome plated brass spout with pail hook and plain end outlet, compression cartridges with spring checks, lever handles, 1/2" NPT female inlets, built-in service stops in body and upper support rod. Certified to ASME A112.18.1/CSA B125.1 and ASSE 1001. Meets ADA ANSI/ICC A117.1 requirements.







Features & Benefits:

- 8" wall mount mixing faucet with polished chrome plated brass body
- Spout with plain end outlet, pail hook & upper support rod
- Lever handles with color coded indexes
- Eterna compression cartridges with spring checks to prevent cross flow of water
- 1/2" NPT female eccentric inlets w/ Ø2" flanges
- Adjustable centers from 7 3/4" to 8 1/4"
- Built-in service stops in body
- Upper support rod
- Material: Polished chrome plated brass body & spout and chrome plated metal handles

Product Compliance:

- ASME A112.18.1 / CSA B125.1
- NSF 61 Exempt (Non-Potable)
- ANSI A117.1 (ADA)
- ASSE 1001 (VB)

Warranty: One Year (Limited)

Performance Data:

Pressure: 20 - 125 psi
Temperature: 40°F - 140°F

Flow Rate: 18.45 GPM @ 60 psi





Optional Handles

Optional Cartridges With Checks

- ☐ 4" Wrist Action
- □ Lever (Standard)
- □ 4-Arm

- □ Quarter Turn Cerama w/ Check Valve
- □ Quarter Turn Eterna w/ Spring Check (Standard)







T&S BRASS AND BRONZE WORKS, INC.

