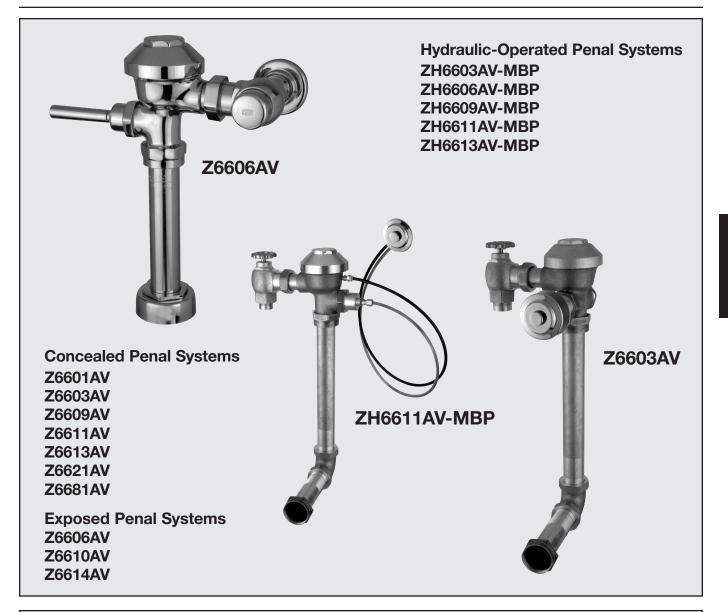


# AquaVantage<sup>®</sup> AV Penal Series

Hydraulic-Operated, Concealed and Exposed Flush Valve

### Part Identification Guide

**Patented and Patents Pending** 



#### LIMITED WARRANTY

All goods sold hereunder are warranted to be free from defects in material and factory workmanship for a period of three years from the date of purchase. Decorative finishes warranted for one year. We will replace at no cost goods that prove defective provided we are notified in writing of such defect and the goods are returned to us prepaid at Sanford, NC, with evidence that they have been properly maintained and used in accordance with instructions. We shall not be responsible for any labor charges or any loss, injury or damages whatsoever, including incidental or consequential damages. The sole and exclusive remedy shall be limited to the replacement of the defective goods. Before installation and use, the purchaser shall determine the suitability of the product for his intended use and the purchaser assumes all risk and liability whatever in connection therewith. Where permitted by law, the implied warranty of merchantability is expressly excluded. If the products sold hereunder are "consumer products," the implied warranty of merchantability is limited to a period of three years and shall be limited solely to the replacement of the defective goods. All weights stated in our catalogs and lists are approximate and are not guaranteed.

#### Parts Identification

- **Chrome Cover Plate** 1.
- 2. **Return Cover Tube**
- Supply Cover Tube 3.
- Cover Tube Ring with Setscrew 4.
- 5. Cover Tube Ring with Setscrew
- 6. Handle Nut
- 7.
- Hydraulic Plunger Assembly 1/16" Compression Fitting 8.
- 9. Gasket
- 10. Valve Body Cover
- 11. Plastic Cover
- 12. Trip Mechanism
- 13. Diaphragm Repair Kit
- 14. Valve Body
- 15 Vacuum Breaker Friction Washer
- Vacuum Breaker Insert 16.
- 17. Vacuum Breaker Duckbill
- Vacuum Breaker Tube 18.
- 19. Vacuum Breaker Tube Nut
- 20. Spud Nut
- 21. Spud Friction Washer
- Spud Sleeve 22.
- Spud Escutcheon 23.
- 24. Tailpiece
- 25. Snap Ring
- 26. Tailpiece O-Ring
- 27.
- Locking Nut
- 28. Setscrew for Cast Wall Flange
- 29. Cast Wall Escutcheon
- 30. Supply Cover Tube
- Sweat Solder Adaptor 31.
- 32. Stop Body
- Piston Seal 33.
- 34. Piston
- Stop Spring 35.
- Guide O-Ring 36.
- Piston Guide 37.
- 38. Guide Holder
- Adjusting Screw 39.
- 40. Stop Cap
- 41. Snap Cap Screw Cover
- Vandal-Resistant Control Stop Cover 42.
- Setscrew for Control Stop Cover 43.

Covers and Repair Kits	Product No.
Outside Cover – CP – Item 10	P6000-LL
Inside Cover – Item 11	P6000-L
Low Consumption Closet Kit – 1.6 gal. flush	P6000-ECA-WS1
Water Saving Closet Kit – 3.5 gal. flush	P6000-ECA-WS
Full Flow Closet Kit – 4.5 gal. flush	P6000-ECA-FF
Low Consumption Urinal Kit – 1.0 gal. flush	P6000-EUA-WS1
Water Saving Urinal Kit – 1.5 gal. flush	P6000-EUA-WS
Full Flush Urinal Kit – 3.0 gal. flush	P6000-EUA-FF

53.

54.

55.

56. Filter

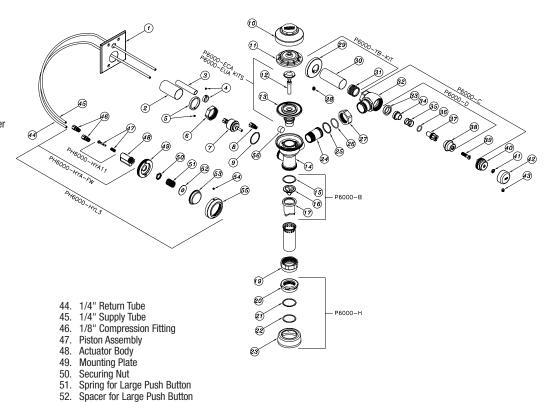
Large Push Button

Escutcheon Setscrew

Escutcheon for Large Push Button

Repair Parts – Inside Parts	Product No.
Urinal Relief Valve – Item 12	P6000-EU13
Closet Relief Valve – Item 12	P6000-EC13

Handle Assembly and Repair Kits	Product No.
Hydraulic Large Push Button Assembly, Fixture Wall	PH6000-HYL3-FW
Hydraulic Large Push Button Assembly, Side Wall	PH6000-SHYL3-SW
Hydraulic Metal Push Button Assembly	PH6000-HYL-MBP
Hydraulic Metal Push Button Assembly for Penal Use	PH6000-HYLP-MBP
Repair Kit for Hydraulic Actuator	PH6000-HYA11



Control Stop Repair Kit and Parts	Product No.
Control Stop Repair Kit for 1" and 3/4", Includes Items 33-39	P6000-D-SD
Seal Seat for 1" and 3/4", Includes Item 33	P6000-D42
VP Control Stop Repair Kit for 1" and 3/4", Includes Items 33-39	P6000-D-VP
Sweat Solder Connection with Cast Wall Flange, Includes Items 29-31	P6000-YB

Adjustable Tailpieces	Product No.
Adjustable Tailpiece for Standard Flush Valve, Includes Items 24-26	P6000-J1
Tailpiece Coupling Assembly, Includes Items 25-27	P6000-K
Tailpiece Locking Ring, Includes Item 25	P6000-C30
Tailpiece O-Ring, Includes Item 26	P6000-C31
Coupling Nut, Includes Item 27	P6000-C32

Flush Connections and Spud Coupling Kits	Product No.
Flush Tube Assembly for Flush Valves, Includes Items 15-19. Specify diameter and length.	P6000-A
Vacuum Breaker Repair Kit, Includes Items 15-17	Р6000-В
Spud Coupling Assembly, Includes Items 20-23. Specify size.	Р6000-Н

Note: See AquaVantage Hydraulic Flush Valve Section for Installation Instructions, FV241.

## **AquaVantage® Concealed Repair Kits**

#### 42 41 Parts Identification ø 60 **40** 1. Optional 1" Metal Push Button 2. Optional 3" Metal Push Button 3. Handle 38 4. Actuator Rod 37 5. Handle O-Ring 6. Handle Spring Handle Seal Retainer 35 7. 8. Handle Seal (34) 8 9. Gasket 8 27 10. Valve Body Cover ŏ 0 11. Plastic Cover 12. Trip Mechanism 43 13. Diaphragm Repair Kit P6000-14. Valve Body 15. Vacuum Breaker Friction Washer 65 16. Vacuum Breaker Insert 9 (8) - P6000-B Or 6 $(\overline{\gamma})$ 17. Vacuum Breaker Duckbill ٦ \$ 18. Vacuum Breaker Tube Ø 4 19. Vacuum Breaker Tube Nut 6 20. Coupling Nut $\bigcirc$ 21. Spud Friction Washer 22. Spud Rubber Gasket 23. 90° Elbow Ø 24. Tailpiece 25. Snap Ring Tailpiece O-Ring 26. 27. Locking Nut e 32. Stop Body (17) Ø 9 1 Piston Seal 46. P30 Flat Gasket 33. ¢ο 0 34. Piston 47. Wall Escutcheon 48. Sleeve/Socket 35. Stop Spring 21 0 36. Guide O-Ring 49. Adjusting Nut 22 22 37. Piston Guide 50. Optional Bell Nut 60 (21) 38. Guide Holder 51. Handle Nut 69 0 P 52. Push Rod/Filler Rod 39. Adjusting Screw O 40. Stop Cap 53. Spud Nut 41. Wheel Handle 54. 3/4" 90° Elbow 42. Wheel Handle Screw 3/4" Horizontal Tube 55. 43. Solid Gasket 56. 3/4" Spud Nut 0

 Friction Washer Rubber Gasket		
Product No.	Control Stop Repair Kit and Parts	Product No.
P6000-LL-RB	Control Stop Repair Kit for 1" and 3/4",	P6000-D-SD
P6000-L	Includes Items 33-39	10000 0 00
P6000-ECA-WS1	Seal Seat for 1" and 3/4", Includes Item 33	P6000-D42
P6000-ECA-WS	Sweat Solder Connection	P6000-YBA
P6000-ECA-FF		
P6000-EUA-WS1	Adjustable Teilsiana	Dreduct No.

Adjustable Tailpieces	Product No.
Adjustable Tailpiece for Standard Flush Valve, Includes Items 24-26	P6000-J1-RB
Tailpiece Locking Ring, Includes Item 25	P6000-C30
Tailpiece O-Ring, Includes Item 26	P6000-C31
Coupling Nut, Includes Item 27	P6000-C32-RB

0

Flush Connections and Spud Coupling Kits	Product No.
Flush Tube Assembly for Concealed Flush Valves. Refer to Section Q in Aquaparts Guide. Specify 'L' Dim. and Valve Used.	P6000-Q
Vacuum Breaker Repair Kit, Includes Items 15-17	P6000-B
Spud Coupling Assembly. (Specify size.)	P6000-HN

Note: See AquaVantage Manual Flush Valve Section for Installation Instructions, FV212.

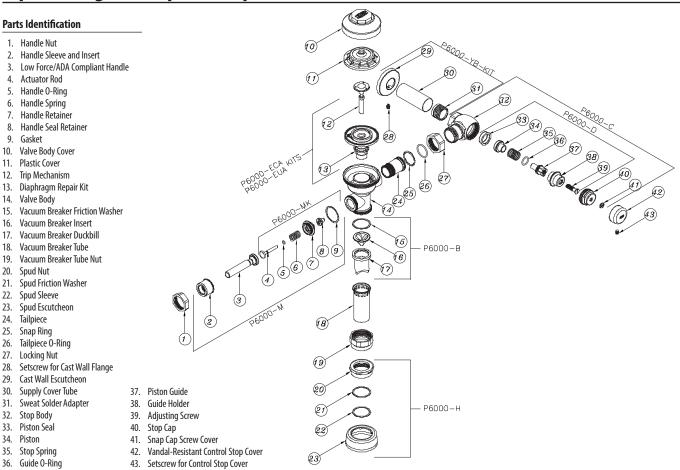
44.	Solid Handle Nut
45.	Flanged/Scored Horizontal Tube

Covers and Repair Kits	Product No.
Outside Cover - RB – Item 10	P6000-LL-RB
Inside Cover – Item 11	P6000-L
Low Consumption Closet Kit – 1.6 gal. flush	P6000-ECA-WS1
Water Saving Closet Kit – 3.5 gal. flush	P6000-ECA-WS
Full Flow Closet Kit – 4.5 gal. flush	P6000-ECA-FF
Low Consumption Urinal Kit – 1.0 gal. flush	P6000-EUA-WS1
Water Saving Urinal Kit – 1.5 gal. flush	P6000-EUA-WS
Full Flush Urinal Kit – 3.0 gal. flush	P6000-EUA-FF

Repair Parts – Inside Parts	Product No.
Urinal Relief Valve – Item 12	P6000-EU13
Closet Relief Valve – Item 12	P6000-EC13

Handle Assembly and Repair Kits	Product No.
Concealed Valve Actuator (Specify Type and 'L' Dim.)	P6000-N- P6000-NL- P6000-NL3-
Handle Repair Kit, Includes Items 4-9	P6000-NK
Handle Seal, Includes Item 8	P6000-M9
Handle Gasket, Includes Item 9	P6000-M10

## AquaVantage \* Exposed Repair Kits



Covers and Repair Kits	Product No.
Outside Cover - CP — Item 10	P6000-LL
Inside Cover – Item 11	P6000-L
Low Consumption Closet Kit – 1.6 gal. flush	P6000-ECA-WS1
Water Saving Closet Kit – 3.5 gal. flush	P6000-ECA-WS
Full Flow Closet Kit – 4.5 gal. flush	P6000-ECA-FF
Low Consumption Urinal Kit – 1.0 gal. flush	P6000-EUA-WS1
Water Saving Urinal Kit – 1.5 gal. flush	P6000-EUA-WS
Full Flush Urinal Kit – 3.0 gal. flush	P6000-EUA-FF
Repair Parts – Inside Parts	Product No.
Urinal Relief Valve – Item 12	P6000-EU13
Closet Relief Valve – Item 12	P6000-EC13
AquaVantage Rebuild Kits	Product No.
Closet and Urinal Rebuild Kits Include	P6000-ECA-WS-RK
Items 4-9, 12, 13, 15-17, 26	P6000-ECA-WS1-RK
	P6000-EUA-WS-RK
	P6000-EUA-WS1-RK
Handle Assembly and Repair Kits	Product No.
ADA Handle Assembly (Side), Includes Items 2-9	P6000-M-ADA
Handle Repair Kit (Side), Includes Items 4-9	P6000-MK
Handle Seal, Includes Item 8	P6000-M9
Handle Gasket, Includes Item 9	P6000-M10
Repair Kit for Front Operation - Exposed, Includes Items 4-9	P6000-MHK
Handle Assembly (Front), Includes Items 2-9	P6000-MH

Control Stop Repair Kit and Parts Pro	duct No.
Control Stop Repair Kit for 1" and 3/4", Includes Items 33-39	P6000-D-SD
Seal Seat for 1" and 3/4", Includes Item 33	P6000-D42
VP Control Stop Repair Kit for 1" and 34", Includes Items 33-39	P6000-D-VP
Sweat Solder Connection with Cast Wall Flange, Indudes Items 29-31	P6000-YB
Adjustable Tailpieces	Product No.
Adjustable Tailpiece for Standard Flush Valve, Includes Items 24-26	P6000-J1
Tailpiece Coupling Assembly, Includes Items 25-27	Р6000-К
Tailpiece Locking Ring, Includes Item 25	P6000-C30
Tailpiece O-Ring, Includes Item 26	P6000-C31
Coupling Nut, Includes Item 27	P6000-C32
Flush Connections and Spud Coupling Kits	Product No.
Flush Tube Assembly for Flush Valves, Includes Items 15-19. Specify diameter and length.	P6000-A
Vacuum Breaker Repair Kit, Includes Items 15-17	Р6000-В
Spud Coupling Assembly, Includes Items 20-23. Specify size.	Р6000-Н

## *Note:* See AquaVantage Manual Flush Valve Section for Installation Instructions, FV211.

ZURN INDUSTRIES, INC. ZURN INDUSTRIES LIMITED AIR DELIGHTS, INC. COMMERCIAL BRASS OPERATION, 5900 ELWIN BUCHANAN DRIVE, SANFORD, NC, U.S.A. 27330, PHONE: 1-800-997-3876 FAX: 919/775-3541 WEBSITE: www.zurn.com 3544 NASHUA DRIVE, MISSISSAUGA, ONTARIO L4V 1L2, PHONE: 905/405-8272 FAX: 905/405-1292 11170 SW 5TH, STE. 100, BEAVERTON, OR U.S.A. 97005, PHONE: 1-800-440-5556 FAX: 1-503-643-8224 WEBSITE: www.airdelights.com

AquaVantage AV Penal Flush Valves