Tes

T&S BRASS AND BRONZE WORKS, INC.

2 Saddleback Cove / P.O. Box 1088 Travelers Rest, SC 29690 Model No.

B-0509

Item No.

Travelers Rest, SC: 800-476-4103 • Simi Valley, CA: 800-423-0150 • Fax: 864-834-3518 • www.tsbrass.com

This Space for Architect/Engineer Approval

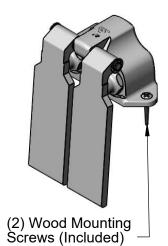
Job Name______Date____

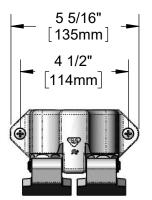
Model Specified_____Quantity____

Customer/Wholesaler_____

Contractor_____

Architect/Engineer





3 9/16" [90mm] Closed 2 7/16" 25mm 61mm 2 5/8" 2 1/4" 1 15/16" [67mm] [57mm] [49mm] 4 1/4" [108mm] 1/2" NPT Closed Female Inlet 1/2" NPT Female 4 5/16" Outlet [109mm] Knee Pedals Hang Outside of Cabinetry for Knee Access

Product Specifications:

Ledge Mounted Double Knee Pedal Valve w/ 1/2" NPT Inlets & Outlet

Product Compliance:

ASME A112.18.1 / CSA B125.1 NSF 61 - Section 9 NSF 372 (Low Lead Content)

Drawn: JRM Checked: KJG Approved: JHB Date: 11/21/19 Scale: 1:4 Sheet: 1 of 2

Tes

T&S BRASS AND BRONZE WORKS, INC.

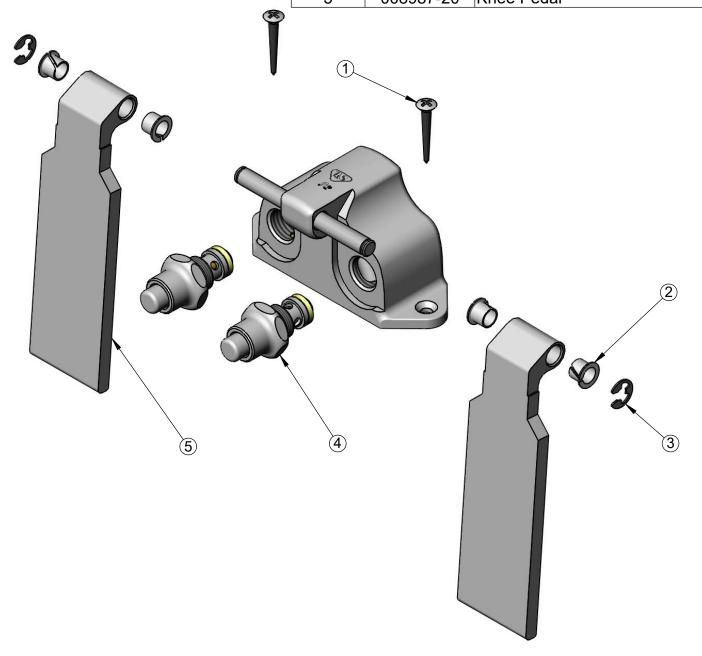
2 Saddleback Cove / P.O. Box 1088 Travelers Rest, SC 29690 Model No.

B-0509

Item No.

Travelers Rest, SC: 800-476-4103 • Simi Valley, CA: 800-423-0150 • Fax: 864-834-3518 • www.tsbrass.com

ITEM NO.	SALES NO.	DESCRIPTION
1	000915-45	Mounting Screw
2	001602-45	Bushing, Pedal Valve
3	012512-45	E-clip Retaining Ring
4	005312-40	Pedal Valve Bonnet
5	008987-20	Knee Pedal



Product Specifications:

Ledge Mounted Double Knee Pedal Valve w/ 1/2" NPT Inlets & Outlet

Product Compliance:

ASME A112.18.1 / CSA B125.1 NSF 61 - Section 9 NSF 372 (Low Lead Content)

Drawn: JRM Checked: KJG Approved: JHB Date: 11/21/19 Scale: NTS Sheet: 2 of 2