

Cord-Operated Drench Shower w/Horizontal Supply

- Galvanized Steel Protected with BradTect® Safety Yellow Coating
- Universal Identification Sign and Inspection Tag Included
- Full, One-Year Warranty
- SpinTec[™] showerheads are covered by one or more of the following patents: 8113446; D594,089; D669,555; Reg. Comm. Des. D001079560-0001. Other patents pending.
- Classified by Underwriters Laboratory Inc. to ANSI Z358.1

Specifications

This unit is most often used with over-the-door installations which orient blinded or panic-stricken accident victims to the location of the shower. Self-closing valve is operated with an 84" (2134mm) nylon cord. Pulleys and wall bracket also included. Impact-resistant plastic showerhead is colored bright yellow for high visibility in emergency situations. Shower provides a superior washdown with a more even spray pattern. Galvanized steel piping is additionally protected with BradTect[®] safety yellow coating.



SELF-CLOSING SHOWER VALVE SPRING ADAPTER S19-001: This adapter does not comply with ANSI Z358.1, which states: "The valve shall remain open without the use of the operator's hands until intentionally closed."

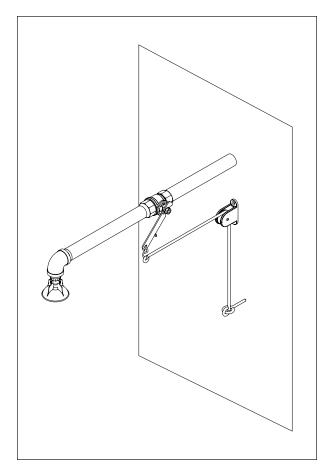


Drench shower is designed to accommodate standard 8' ceiling height. ANSI Z358.1 compliant drench showers are mounted between 82"–96" from the lower edge of the showerhead or shroud to the floor.



This plumbing fixture is not intended to dispense water for human consumption through drinking or for preparation of food or beverages.





Model	Description
□ \$19-120G	Cord-Operated Drench Shower w/ Horizontal Supply
□ \$19-2100	Navigator EFX25 - Emergency Thermostatic Mixing Valve

Emergency Fixtures Document No. 4060

Page 1 of 2 This information is subject to change without notice. 11/26/2012 © 2012 Bradley P.O. Box 309, Menomonee Falls, WI 53052-0309 Phone: 800.BRADLEY (800.272.3539) Fax: 262.251.5817 bradleycorp.com

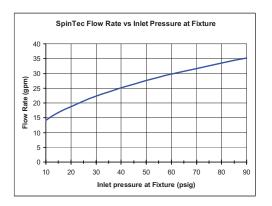




Standard Equipment

SpinTec™ Showerhead

3.1" (78.7mm) diameter highly visible yellow impact-resistant plastic. SpinTec drench showerhead features integral 22 GPM flow control, conserving water and helping to accurately size your tepid water system.



Shower Valve

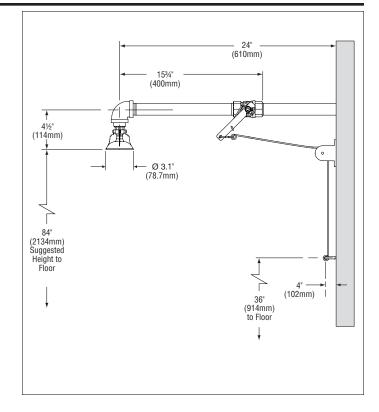
Chrome-plated brass 1" NPT stay-open ball valve. Operated by an 84" (2134mm) nylon cord. Valve is self-closing.

Pipe and Fittings

Concealed galvanized steel with BradTect® safety yellow coating.

Water Supply

1" NPT horizontal.



Emergency Fixtures Document No. 4060

Page 2 of 2 This information is subject to change without notice. 11/26/2012 © 2012 Bradley P.O. Box 309, Menomonee Falls, WI 53052-0309 Phone: 800.BRADLEY (800.272.3539) Fax: 262.251.5817 bradleycorp.com